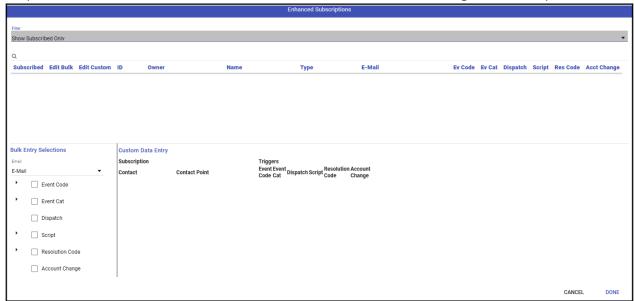
Enhanced Scripts - Assigning to Contacts

Once created, Enhanced Scripts must be applied to contacts or used within Action Patterns.

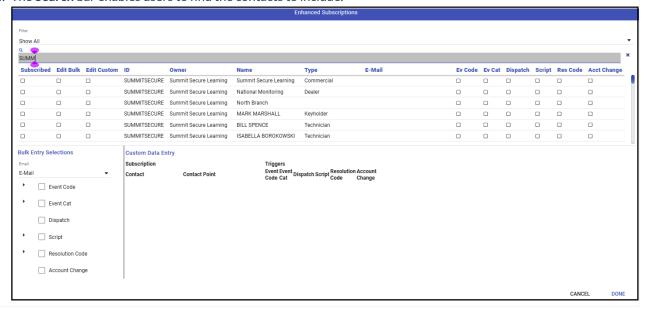
Please note, Manitou only enables access to Script subscriptions to contacts and entities with email addresses.

Subscribing to Scripts on Customer Records

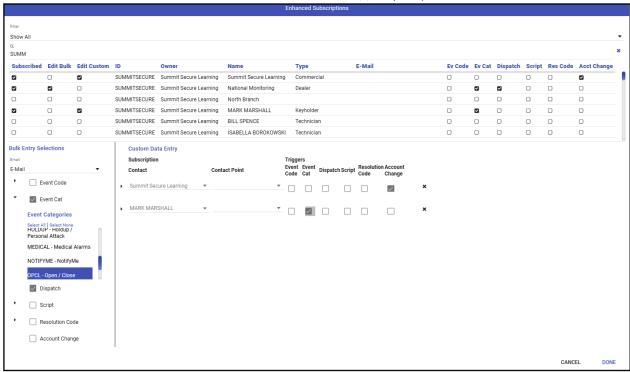
- 1. Load the Customer Record.
- 2. Navigate to Enhanced Subscriptions.
- 3. Drop down the filter and select All to view all available contacts available for linking to the subscriptions.



4. The Search bar enables users to find the contacts to include.



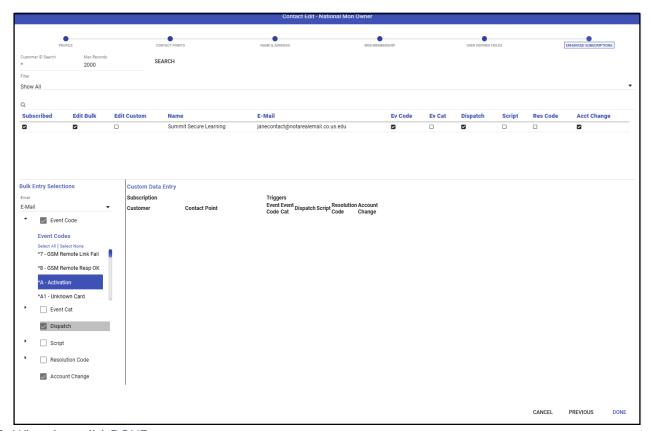
5. Once found, tick the box to **subscribe** users. There are two choices, Bulk or Custom. Bulk allows the left-hand selection of the items to include. The Custom lists the individual(s) to specify what to include.



6. Once completed, click DONE.

Assign Subscriptions on Entities

- 1. Load the entity record. Dealer, Branch, Monitoring Company.
- 2. Navigate to the Contact List.
- 3. Select the contact to update.
- 4. Click the Edit pencil(⊕).
- 5. Select Enhanced Subscriptions.
- 6. Drop down the Subscribed option and select All
- 7. Select the User and Subscribe to the appropriate items.



8. When done, click DONE.

